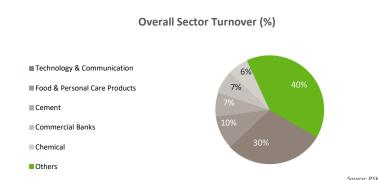
MARKET WRAP



KSE-100 Index		KSE-All Index		KSE-30 Index		KMI-30 Index		KMI-All Index	
234 mn	▼ -1.48%	436 mn	▼ -1.80%	85 mn	▼ -1.29%	119 mn	▼ -1.94%	285 mn	▼ -2.18%
61,841.74	-931.98	41,909.11	-768.33	20,873.38	-272.43	103,546.7	-2,046.93	30,338.27	-677.36

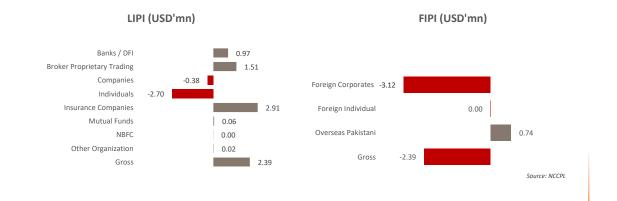
Market Summary

The stock market on Tuesday continued downward spiral fueled by incessant selling throughout the day and concluded the session deep into the losses amid political uncertainity in the country. The Benchmark KSE-100 index made an intra-day high and low at 63,074.50 (300.78 points) and 61,637.62 (1,136.10points) respectively while closed at 61,841.74 by losing 931.98 points. PKR in today's interbank appreciated by Rs 0.0932 against USD and closed at Rs 279.5481. The value of shares traded during the day was Rs15.278 billion. Market capitalization stood at around Rs 9.061 trillion. Overall, trading volumes for the day increased to 436million shares compared with Monday's tally of 316.9million. KEL was the volume leader with 52.9 million shares, losing Rs0.2 to close at Rs4.65. It was followed by WTL with 29.2 million shares, losing Rs0.02 to close at Rs1.23 and HASCOLDEF with 24.7 million shares, gaining Rs0.15 to close at Rs7.91





Source: PSX



Abbasi and Company (Private) Limited

PORTFOLIO INVESTMENTS (SECTOR WISE)



(USD' mn)

		Cement	Banks	Fertilizer	Food	E&P	ОМС	Power	Tech	Textile	Others	Gross
	Banks / DFI	0.16	0.35	-0.35	-	0.38	0.52	-0.02	0.06	0.00	-0.14	0.97
	Broker Proprietary Trading	-0.03	0.54	0.05	-0.17	0.34	0.58	-0.03	-0.07	-0.00	0.31	1.51
	Companies	0.09	0.10	0.03	-0.06	0.21	0.01	0.17	-0.07	-0.65	-0.22	-0.38
LIPI	Individuals	-0.48	-0.54	0.14	0.13	-1.01	-0.12	-0.19	0.13	0.04	-0.80	-2.70
Portfolio	Insurance Companies	1.11	0.09	0.02	0.00	0.50	0.08	0.06	0.04	0.05	0.95	2.91
	Mutual Funds	0.14	-0.07	0.30	-	0.03	-0.40	-0.07	0.21	-0.01	-0.08	0.06
	NBFC	-	-	-	-0.00	-0.00	-0.00	-	0.00	-	0.00	0.00
	Other Organization	-0.00	0.06	-0.13	0.00	-0.02	-0.00	0.00	0.02	-	0.10	0.02
	LIPI Total	0.99	0.53	0.04	-0.10	0.44	0.66	-0.08	0.34	-0.56	0.12	2.39

(USD' mn)

		Cement	Banks	Fertilizer	Food	E&P	ОМС	Power	Tech	Textile	Others	Gross
	Foreign Corporates	-0.95	-0.53	-0.10	-0.04	-0.22	-0.66	0.13	-0.48	-0.09	-0.18	-3.12
FIPI Portfolio	Foreign Individual	-	0.00	-	-	-0.00	-	-	-	-	-0.00	-0.00
1 01 (10110	Overseas Pakistani	-0.04	-0.00	0.06	0.14	-0.22	-0.00	-0.05	0.15	0.65	0.06	0.74
	Total	-0.99	-0.53	-0.04	0.10	-0.44	-0.66	0.08	-0.34	0.56	-0.12	-2.39

Source: NCCPL

Abbasi and Company (Private) Limited

INSIDER TRANSACTIONS



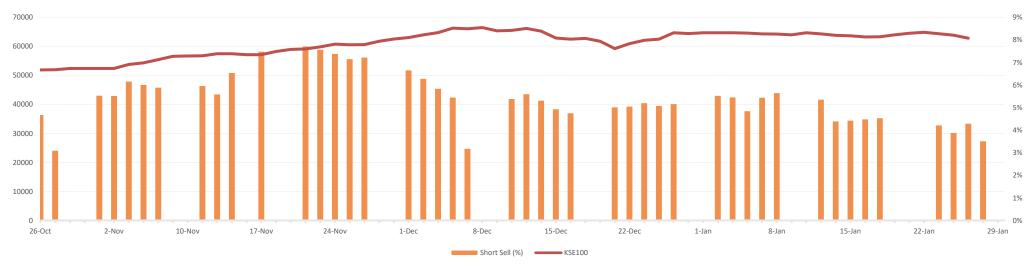
Sr. No.	Transaction Date	Symbol	Insider Name	Designation	Buy	Sell	Avg. Rate	Net Shares	Net Value
1	29/Jan/24	NATF	Mr. Zahid Majeed	Non-Executive Director	16,500	-	161.75	16,500	2,668,875
2	29/Jan/24	SANSM	Ghulam Hyder	Executive Director	267,240	-	24.00	267,240	6,413,760
3	29/Jan/24	MFL	Faizan Ali Ghori	Executive Director	-	-	0.00	-	-
4	29/Jan/24	ANTM	Khawaja Amer Khurshid	Non-Executive Director	25,000	-	8.75	25,000	218,750
5	26/Jan/24	AGHA	RAZA IQBAL AGHA	Executive Director	2,900,000	-	13.29	2,900,000	38,541,000

Abbasi and Company (Private) Limited

FUTURES OPEN INTEREST



KSE-100 VS % Short Sell Of Total Open Interest



Monday, January 29, 2024

Top 10 Short Sold Scrips	Short Sell Volume ('000)	% Of Open Interest	% Of Free Float	Last Day Short Sell Vol. ('000)	Change (%)
PIAA-FEB	4,128	24.81%	2.19%	3,995	3.3% ▲
LOTCHEM-FEB	822	24.31%	0.36%	817	0.7% ▲
ATRL-FEB	286	20.08%	0.67%	312	8.4% ▼
PAEL-FEB	1,670	16.81%	0.39%	1,932	13.6% ▼
PIOC-FEB	183	12.84%	0.18%	203	10.0% ▼
UNITY-FEB	2,049	7.23%	0.43%	2,175	5.8% ▼
SHEL-FEB	129	6.29%	0.24%	129	0.4% ▲
PRL-FEB	1,053	6.21%	0.46%	701	50.3% ▲
ASC-FEB	308	6.11%	0.09%	313	1.6% ▼
PTC-FEB	1,127	5.76%	0.19%	1,082	4.2% ▲
Source: DPS					

Abbasi and Company (Private) Limited

4

DISCLAIMER

This report has been prepared by Abbasi & Company (Private) Limited and is provided for information purposes only. Under no circumstances, this is to be used or considered as an offer to sell or solicitation of any offer to buy. While reasonable care has been taken to ensure that the information contained therein is not untrue or misleading at the time of publication, we make no representation as to its accuracy or completeness and it should not be relied upon as such. From time to time, Abbasi & Company (Private) Limited and or any of its officers or directors may, as permitted by applicable laws, have a position, or otherwise be interested in any transaction, in any securities directly or indirectly subject of this report. This report is provided only for the information of professional advisers who are expected to make their own investment decisions without undue reliance on this report. Investments in capital markets are subject to market risk and Abbasi & Company (Private) Limited accepts no responsibility whatsoever for any direct or indirectly subject of this report or its contents. In particular, the report takes no account of the investment objectives, financial situation, and needs of investors, who should seek further professional advice or rely upon their own judgment and account of the investment objectives, financial situation, and needs of investors, who should seek further professional advice or rely upon their own judgment and account of the investment objectives, financial situation, and needs of investors, who should seek further professional advice or rely upon their own judgment and account of the investment objectives, financial situation, and needs of investors, who should seek further professional advice or rely upon their own judgment and account of the investment objectives, financial situation, and needs of investors, who should seek further professional advice or rely upon their own judgment and account of the investment object company (Private) Limited as a firm may have busines rel

VALIDITY OF THE PUBLICATION OR REPORT

The information may be subject to change without notice, its accuracy is not guaranteed, it may be incomplete or condensed and it may not contain all material information concerning the company, jurisdiction or financial instruments referred to in this report. The valuations, opinions, estimates, forecasts, ratings or risk assessments herein constitutes a judgment as of the date of this report and were based upon several estimates and assumptions and are inherently subject to significant uncertainties and contingencies. It can be expected that one or more of the estimates on which the valuations, opinions, estimates, forecasts, ratings or risk assessments were based will not materialize or will vary significantly from actual results. Therefore, the inclusion of the valuations, opinions, estimates, forecasts, ratings or risk assessments described herein is not to be relied upon as a representation and/or warranty by Abbasi & Company (Private) Limited and/or its other associated and affiliated companies, that:

- I. Such valuations, opinions, estimates, forecasts, ratings or risk assessments or their underlying assumptions will be achieved, and
- II. There is any assurance that future results or events will be consistent with any such valuations, opinions, estimates, forecasts, ratings or risk assessments stated therein

DEFINITION OF TERMS

TP	Target Price	DDM	Dividend Discount Model	FCF	Free Cash Flows
FCFE	Free Cash Flows to Equity	FCFF	Free Cash Flows to Firm	DCF	Discounted Cash Flows
PE	Price to Earnings Ratio	PB	Price to Book Ratio	BVPS	Book Value Per Share
EPS	Earnings Per Share	DPS	Dividend Per Share	ROE	Return of Equity
ROA	Return on Assets	SOTP	Sum of the Parts	JPB	Justified Price to Book

Ratings are updated to account for any development impacting the economy/sector/company, changes in analysts' assumptions or a combination of these factors.

VALUATION METHODOLOGY

To arrive at our Target Price, Abbasi & Company (Private) Limited uses different valuation methods which include:

- I. Discounted Cash Flow Model
- II. Dividend Discount Model
- III. Relative Valuation Model
- IV. Sum of Parts Valuation

PREPARED BY

Muhammad Rashid Nawaz Phone: (+92) 42 38302028

Ext: 116

Email: haroon@abbasiandcompany.com

RESEARCH DEPARTMENT

6 - Shadman, Lahore Phone: (+92) 42 38302028; Ext: 116, 117 Email: research@abbasiandcompany.com web: www.abbasiandcompany.com

HEAD OFFICE

6 - Shadman, Lahore Phone: (+92) 42 38302028

Email: support@abbasiandcompany.com web: www.abbasiandcompany.com